

## **PROKIT EP 200**

# The side protection for increased requirements

Product Brochure – Issue 12/2017



## Content

#### System advantages

- 4 The side protection for increased requirements
- 6 Fast assembly

#### System supplements

7 Practical system supplements

Issue 12/2017

#### Publisher

#### PERI GmbH Formwork Scaffolding Engineering Rudolf-Diesel-Strasse 19 89264 Weissenhorn

89264 Weissenhorn Germany Tel. +49 (0)7309.950-0 Fax +49 (0)7309.951-0 info@peri.com www.peri.com

#### Components

8 Components

#### Important information

All current safety regulations and guidelines applicable in those countries where our products are used must be observed.

The photos shown in this brochure feature construction sites in progress. For this reason, safety and anchor details in particular cannot always be considered as conclusive or final. These are subject to the risk assessment carried out by the contractor.

In addition, computer graphics are used which are to be understood as system representations. For ensuring a better understanding, these and the detailed illustrations shown have been partially reduced to show certain aspects. The safety installations which have possibly not been shown in these detailed descriptions must nevertheless still be available. The systems or items shown might not be available in every country.

Safety instructions and load specifications are to be strictly observed at all times. Separate structural calculations are required for any deviations from the standard design data.

The information contained herein is subject to technical changes in the interests of progress. Errors and typographical mistakes reserved.

## The side protection for increased requirements



PROKIT EP 200 protects site personnel during construction of building shells against falling. The system ensures safe working areas and access ways thus increasing safety levels of jobsite personnel as well as improving work efficiency. In addition, the 2.00 m high mesh barriers prevent material from falling off the edge of the building. With just a few individual components, PROKIT EP 200 can be assembled very quickly without any tools.

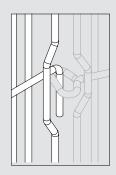
Assembly of the PROKIT EP 200 anti-fall protection is extremely simple: high-quality tension belts – securely connected between two supports – serve as a mounting support for the PROKIT Fold Mesh. The 2.00 m high,

close-meshed barriers are easily attached to the tension belts with cable ties. Mounting this anti-fall protection is thus carried out completely independent of the slab itself, and the concrete components remain undamaged.

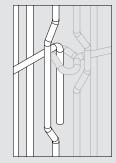
The mesh barrier only weighs 7.5 kg and provides enhanced work ergonomics. The yellow powder coating increases the signal effect at the hazardous area; it is very durable and ensures a long life of the mesh screen.

If necessary, e.g. for inner-city construction sites, 2 screens can be arranged one on top of each other as a floor-to-slab enclosure. With additional netting, the PROKIT EP 200 can also be used as dust protection.

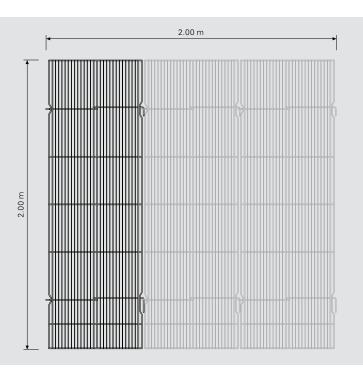
- Reliable and safer protection against falling from open edges on building shells (in accordance with DIN EN 13374, Class A).
- Fast assembly with only a minimum of lightweight individual components as well as easy to handle connecting means such as tension belts and cable ties.
- Floor-to-ceiling enclosure up to 3.90 m for optimal protection with increased requirements.
- Slab-independent fixing without any damage to the existing building structure



The Fold Mesh sections have integrated hooks and eyelets on the longitudinal sides are easily attached to the adjacent element. As the lower hook is 5 cm longer than its counterpart at the top end of the mesh, threading is done quickly and without any effort.



The Fold Mesh room height PFR with a height of 2.00 m and a width of around 66 cm, only weighs 7.5 kg.





The Tension Belt PTB 12 is tensioned between two supports and forms the sub-construction for the Fold Mesh PFR. The two-piece belt with a length of 12.00 m is equipped with hooks and securing straps.



The tension belts are pulled through the eyelets, the hooks are attached which closes the strap around the support.



Cable Ties PCT serve to attach the Fold Mesh to the Tension Belts. They are matched to the system and UV-resistant.



For preventing any damage to the support edges, a plastic hose is used which is pulled over the tension belt.

## Fast assembly


#### Belt assembly in detail

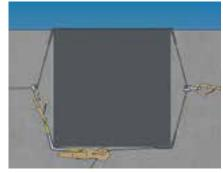
The extremely tear-resistant belt is placed around the first support, then looped around the second column. The ratchet is used to tighten with around 5 kN to 6 kN preload force.

PROKIT Tension Belts are approved and tested according to EN 12195-2 and the corresponding label is sewn on the lashing strap.

If required, two meshes can also be mounted one on top of the other with the overall height then reaching up to 3.90 m. However, three tension belts are normally sufficient. If securing working operations means that the mesh is installed directly up to under the slab, four tension belts are to be used.







The fold mesh construction can easily be adjusted to suit wall offsets.



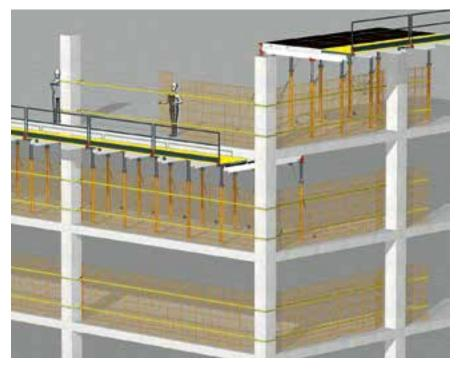
The mesh simply bypasses any columns positioned along the installation path.



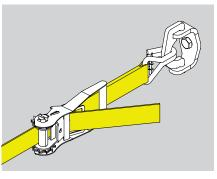
The powder-coated mesh barrier can also be used as rear safety protection for climbing formwork.

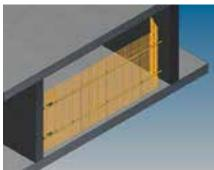


# **Practical system supplements**



PERI PROKIT EP 200 is suitable in particular for use in high skeleton structures. The design of the 2.00 m high side protection gives site personnel a greater sense of security so that working efficiency at large heights is increased.





With the galvanized Wall Fixing PWF, the tension belts can fixed to the rising walls.

Also on working platforms, the PROKIT Fold Mesh serves as 2.00 m high protection.



For easy handling and safe logistics. 45 meshes can be stacked and transported on one pallet.




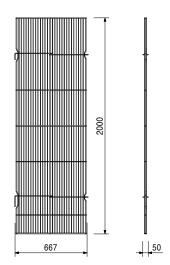


Item no. Weight kg 118350 7.690

Fold Mesh Room Height PFR

Need horizontal support.





118349

3.530

**Tension Belt PTB 12** 

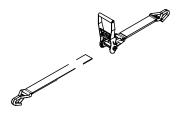
Two parts.

Note

Consider information on the belt Label!

**Technical Data** 

Total length 12 m, max. span 8 m. Permissible tension force 2.5 t.





118408

0.006

**Cable Tie PCT** 

For fixation of the barriers to the tension belts.

**Technical Data**Black, uv-resistant.

Permissible load: 0.8 kN.





7,6

117200

0.244

Eyelet-2 PE

For easy interconnection of tension belts.







#### **PROKIT EP 200**

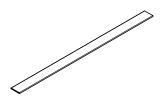



ı

Item no. Weight kg 118494 0.224

Edge Protector Hose PEH 1 m

To protect the edges and the tension belt.





118493

0.137

**Edge Protection Plate PEP** 

To protect the edges.





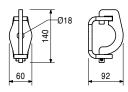
118405

0.918

**Wall Fixing PWF** 

For attaching the tension belts to concrete walls.





Accessories

117020

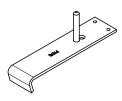
0.213

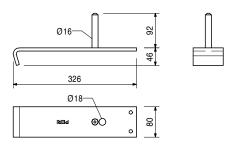
Anchor Bolt PERI 14 x 150

118406 1.

1.920

MP Mounting PMF



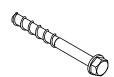


117020

0.213

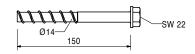
Anchor Bolt PERI 14 x 150

Re-usable. Approval available.



Note

Separate Design Information on request.





Item no. Weight kg 035500

72.800

#### Stripping Cart, Alu

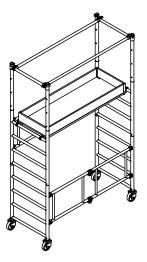
Mobile working scaffold. Height-adjustable in 25-cm-increments. Platform height max. 2.00 m.

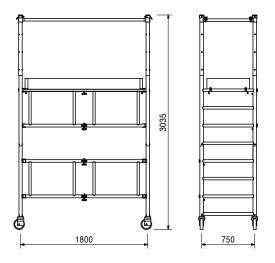
#### Note

Follow Instructions for Use!

#### **Technical Data**

Permissible load 100 kg/m<sup>2</sup>.





103434

38.500

#### Pallet RP-2 80 x 120, galv.

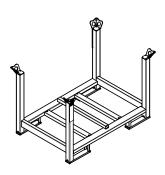
For stacking and transportation of formwork and scaffolding components.

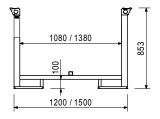
#### Note

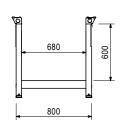
Follow Instructions for Use!

#### **Technical Data**

Permissible load-bearing capacity 1.5 t.







## **PERI International**



#### **North America**

- CA Canada PERI Formwork Systems, Inc. www.peri.ca
- MX Mexico PERI Cimbras y Andamios, S.A. de C.V. www.peri.com.mx
- PA Panama
  PERI Panama Inc.
  www.peri.com.pa
- PERI Formwork Systems, Inc. www.peri-usa.com

#### **South America**

- AR Argentina PERI S.A. www.peri.com.ar
- BR Brazil
  PERI Formas e Escoramentos Ltda.
  www.peribrasil.com.br
- CL Chile PERI Chile Ltda. www.peri.cl
- CO Colombia PERI S.A.S. www.peri.com.co
- PERI Peruana S.A.C. www.peri.com.pe

#### Africa

- AO Angola Pericofragens, Lda. www.peri.pt
- DZ Algeria S.A.R.L. PERI www.peri.dz
- EG Egypt
  Egypt Branch Office
  www.peri.com.eg
- MA Morocco PERI S.A. www.peri.ma
- MZ Mozambique PERI (Pty.) Ltd. www.peri.co.mz
- NA Namibia PERI (Pty.) Ltd. www.peri.na
- NG Nigeria PERI Nigeria Ltd. www.peri.ng
- TN Tunisia PERI S.A.U. www.peri.es
- TZ Tanzania PERI Formwork and Scaffolding Ltd www.peri.co.tz
- ZA South Africa PERI Formwork Scaffolding (Pty) Ltd www.peri.co.za

#### Asia

- AE United Arab Emirates PERI (L.L.C.) www.peri.ae
- AZ Azerbaijan
  PERI Repesentative Office
  www.peri.com.tr
- HK Hong Kong PERI (Hong Kong) Limited www.perihk.com
- ID Indonesia PT Beton Perkasa Wijaksana www.betonperkasa.com
- IL Israel PERI F.E. Ltd. www.peri.co.il
- IN India PERI (India) Pvt Ltd www.peri.in
- IR Iran PERI Pars. Ltd. www.peri.ir
- JO Jordan PERI GmbH – Jordan www.peri.com
- JP Japan PERI Japan K.K. www.peri.co.jp
- KR Korea PERI (Korea) Ltd. www.perikorea.com
- KW Kuwait PERI Kuwait W.L.L. www.peri.com.kw

- KZ Kazakhstan TOO PERI Kazakhstan www.peri.kz
- LB Lebanon PERI Lebanon Sarl lebanon@peri.de
- MY Malaysia PERI Formwork Malaysia Sdn. Bhd. www.perimalaysia.com
- OM Oman PERI (L.L.C.) www.peri.ae
- PH Philippines PERI-Asia Philippines, INC. www.peri.com.ph
- QA Qatar PERI Qatar LLC www.peri.qa
- SA Saudi Arabia PERI Saudi Arabia Ltd. www.peri.com.sa
- SG Singapore PERI Asia Pte Ltd www.periasia.com
- TH Thailand Peri (Thailand) Co., Ltd. www.peri.co.th
- PERI Kalıp ve İskeleleri www.peri.com.tr
- VN Vietnam
  PERI ASIA PTE LTD
  www.peri.com.vn



#### **Oceania**

AU Australia
PERI Australia Pty. Ltd.
www.periaus.com.au

#### **Europe**

- AL Albania PERI Kalıp ve İskeleleri www.peri.com.tr
- AT Austria PERI Ges.mbH www.peri.at
- BA Bosnia and Herzegovina PERI oplate i skele d.o.o www.peri.com.hr
- BE Belgium PERI N.V. www.peri.be
- BG Bulgaria PERI Bulgaria EOOD www.peri.bg
- BY Belorussia IOOO PERI www.peri.by
- CH Switzerland PERI AG www.peri.ch
- CZ Czech Republic PERI spol. s r.o. www.peri.cz
- DE Germany PERI GmbH www.peri.de

- DK Denmark PERI Danmark A/S www.peri.dk
- EE Estonia PERI AS www.peri.ee
- ES Spain PERI S.A.U. www.peri.es
- FI Finland PERI Suomi Ltd. Oy www.perisuomi.fi
- FR France PERI S.A.S. www.peri.fr
- GB United Kingdom PERI Ltd. www.peri.ltd.uk
- **GR** Greece PERI Hellas Ltd. www.perihellas.gr
- HR Croatia PERI oplate i skele d.o.o. www.peri.com.hr
- HU Hungary PERI Kft. www.peri.hu
- IR Ireland Siteserv Access & Formwork www.siteservaccess.ie
- IS Iceland Armar ehf. www.armar.is

- IT Italy PERI S.r.I. www.peri.it
- LT Lithuania PERI UAB www.peri.lt
- LU Luxembourg N.V. PERI S.A. www.peri.lu
- LV Latvia PERI SIA www.peri-latvija.lv
- NL Netherlands PERI b.v. www.peri.nl
- NO Norway PERI Norge AS www.peri.no
- PL Poland PERI Polska Sp. z o.o. www.peri.com.pl
- PT Portugal Pericofragens Lda. www.peri.pt
- RO Romania PERI România SRL www.peri.ro
- RS Serbia PERI oplate d.o.o. www.peri.rs
- RU Russia OOO PERI www.peri.ru

- SE Sweden PERI Sverige AB www.peri.se
- SI Slovania PERI oplate i skele d.o.o www.peri.com.hr
- SK Slovakia PERI spol. s. r.o. www.peri.sk
- UA Ukraine TOW PERI www.peri.ua

# The optimal System for every Project and every Requirement



Wall Formwork



Column Formwork



Slab Formwork



Climbing Systems



Bridge Formwork



**Tunnel Formwork** 



Shoring Systems



**Construction Scaffold** 



Facade Scaffold



**Industrial Scaffold** 



Access



**Protection Scaffold** 



Safety Systems



**System-Independent Accessories** 



Services



PERI GmbH
Formwork Scaffolding Engineering
Rudolf-Diesel-Strasse 19
89264 Weissenhorn
Germany
Tel. +49 (0)7309.950-0
Fax +49 (0)7309.951-0
info@peri.com
www.peri.com